

Würth Baer Supply

TRESCOLIGHTING CABINET SIZED LED LIGHT KITS





INSIDE

Cabinet Sized LED Kits 2 - 7
LED Pucks 8
Dimmer Switches9 - 13
Install Accessories14 - 15
Power Supplies16 - 19

Source code: BP2800




TRESCO'S CABINET SIZED LED LINEAR LIGHT KITS ARE EASY!

Easy Sizes

Tresco's Cabinet Sized LED Linear Lights are sized specifically to fit your cabinets. One light per cabinet, no more dark spots.

Easy Kits

Tresco Cabinet Sized Light Kits have all the componets needed to install. Kits include: (1) Aluminum LED Linear Light w/3"Input & 3"Output Cords, (2) 72" Extension Cords, (2) Mounting Clips, (2) Magnets, and (1) Milk Diffuser.





Extra 72"L Extension Wire


An extra wire extension is also included just in case you need it. Installers will never be short of what they need, when they need it.

Easy Packaging

A wall 18" cabinet will use a W18-XXXX light. Installers will immediately know what light goes with what cabinet.

Easy Mounting

Light kits mount magnetically to metal mounting plates (included) and adhere to the cabinet with 3M VHB tape or you can mount with the included screw-in clips.








3M VHBTM



9"W - 18"W Face Frame Wall Cabinets





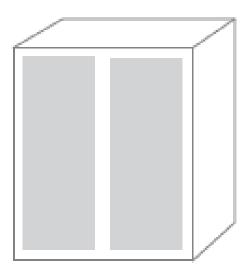
- Cabinet Sized LED Linear Lights for 9"W 18"W Face Frame Wall Cabinets
- Package is labeled with the cabinet size the fixture is designed to fit
- Maximum Continuous Run: 16 Feet (192")
- Dimmable by using low voltage dimmer switches and LED Wall Dimmer Switches
- Bulb Life: 50 ,000 Hrs
- 12 Volt, Beam Spread: 120°
- Lumens Per Foot: 150
- Made of Aluminum (aluminum acts as a heat sink to extend the life of the LEDs)
- Surface Mounted
- Kit Includes:
 - (1) Aluminum LED Linear Light w/3"Input & 3"Output Cords (Attached)
 - (2) 72" Extension Cords
 - (2) Mounting Clips
 - (2) Magnets
 - (1) Milk Diffuser
- Required Component: Power Supply
- Optional Associated Items: linkable cords, dimmer switches, and ON/OFF switch available (sold separately)

ltem#	Fits Face Frame Wall Cabinet	Light Length	Watts	Light Fixture Size	Color Temp.	Light Color	Finish
RSL-W9-XSQRSCN1	9″W	7″L	1.75	7″L x 11/16″W x 1/2″H	3500K	Neutral	Satin Nickel
rsl-w12-Xsqrscn1	12″W	10″L	2.50	10″L x 11/16″W x 1/2″H	3500K	Neutral	Satin Nickel
RSL-W15-XSQRSCN1	15″W	13″L	3.25	13″L x 11/16″W x 1/2″H	3500K	Neutral	Satin Nickel
RSL-W18-XSQRSCN1	18″W	16″L	4.00	16″L x 11/16″W x 1/2″H	3500K	Neutral	Satin Nickel





21"W - 48"W Face Frame Wall Cabinets





- Cabinet Sized LED Linear Lights for 21"W 48"W Face Frame Wall Cabinets
- Package is labeled with the cabinet size the fixture is designed to fit
- Maximum Continuous Run: 16 Feet (192")
- Dimmable by using low voltage dimmer switches and LED Wall Dimmer Switches
- Bulb Life: 50 ,000 Hrs
- 12 Volt, Beam Spread: 120°
- Lumens Per Foot: 150
- Made of Aluminum (aluminum acts as a heat sink to extend the life of the LEDs)
- Surface Mounted

• Kit Includes:

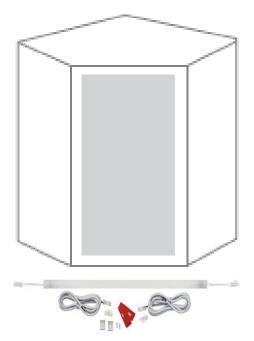
- (1) Aluminum LED Linear Light w/3"Input & 3"Output Cords (Attached)
- (2) 72" Extension Cords
- (2) Mounting Clips
- (2) Magnets
- (1) Milk Diffuser
- Required Component: Power Supply
- Optional Associated Items: linkable cords, dimmer switches, and ON/OFF switch available (sold separately)
- Packing and Sold In: Per Kit

ltem#	Fits Face Frame Wall Cabinet	Light Length	Watts	Light Fixture Size	Color Temp.	Light Color	Finish
RSL-W21-XSQRSCN1	21"W	19"L	4.75	19"L x 11/16"W x 1/2"H	3500K	Neutral	Satin Nickel
RSL-W24-XSQRSCN1	24"W	22"L	5.50	22"L x 11/16"W x 1/2"H	3500K	Neutral	Satin Nickel
RSL-W27-XSQRSCN1	27"W	25"L	6.25	25"L x 11/16"W x 1/2"H	3500K	Neutral	Satin Nickel
RSL-W30-XSQRSCN1	30"W	28"L	7.00	28"L x 11/16"W x 1/2"H	3500K	Neutral	Satin Nickel
RSL-W33-XSQRSCN1	33"W	31"L	7.75	31"L x 11/16"W x 1/2"H	3500K	Neutral	Satin Nickel
RSL-W36-XSQRSCN1	36"W	34"L	8.50	34"L x 11/16"W x 1/2"H	3500K	Neutral	Satin Nickel
RSL-W39-XSQRSCN1	39"W	37"L	9.25	37"L x 11/16"W x 1/2"H	3500K	Neutral	Satin Nickel
RSL-W42-XSQRSCN1	42"W	40"L	10.00	40"L x 11/16"W x 1/2"H	3500K	Neutral	Satin Nickel
RSL-W45-XSQRSCN1	45"₩	43"L	10.75	43"L x 11/16"W x 1/2"H	3500K	Neutral	Satin Nickel
RSL-W48-XSQRSCN1	48"W	46"L	11.50	46"L x 11/16"W x 1/2"H	3500K	Neutral	Satin Nickel

Δ



24"W & 27"W Face Frame Wall Angled Corner Cabinets



- Cabinet Sized LED Linear Lights for 24"W & 27"W Face Frame Wall Angled Corner Cabinets
- Package is labeled with the cabinet size the fixture is designed to fit
- Maximum Continuous Run: 16 Feet (192")
- Dimmable by using low voltage dimmer switches and LED Wall Dimmer Switches
- Bulb Life: 50 ,000 Hrs
- 12 Volt, Beam Spread: 120°
- Lumens Per Foot: 150
- Made of Aluminum (aluminum acts as a heat sink to extend the life of the LEDs)
- Surface Mounted
- Kit Includes:
 - (1) Aluminum LED Linear Light w/3"Input & 3"Output Cords (Attached)
 - (2) 72" Extension Cords
 - (2) Mounting Clips
 - (2) Magnets
 - (1) Milk Diffuser

• Required Component: Power Supply

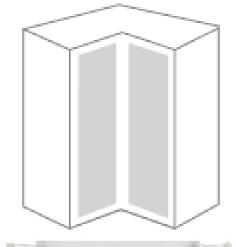
• Optional Associated Items: linkable cords, dimmer switches, and ON/OFF switch available (sold separately)

ltem#	Fits Face Frame Wall Cabinet	Light Length	Watts	Light Fixture Size	Color Temp.	Light Color	Finish
RSL-WAC24-XSQRSCN1	24"W	22"L	5.50	22"L x 11/16"W x 1/2"H	3500K	Neutral	Satin Nickel
RSL-WAC27-XSQRSCN1	27"W	25"L	6.25	25"L x 11/16"W x 1/2"H	3500K	Neutral	Satin Nickel





24"W Face Frame Wall Square Corner Cabinet







- Cabinet Sized LED Linear Lights for 24"W Face Frame Wall Square Corner Cabinet
- Package is labeled with the cabinet size the fixture is designed to fit
- Maximum Continuous Run: 16 Feet (192")
- Dimmable by using low voltage dimmer switches and LED Wall Dimmer **Switches**
- Bulb Life: 50 ,000 Hrs
- 12 Volt, Beam Spread: 120°
- Lumens Per Foot: 150
- Made of Aluminum (aluminum acts as a heat sink to extend the life of the LEDs)
- Surface Mounted

• Kit Includes:

- (2) Aluminum LED Linear Light w/3"Input & 3"Output Cords (Attached)
- (4) 72" Extension Cords
- (4) Mounting Clips
- (4) Magnets
- (2) Milk Diffuser

• Required Component: Power Supply

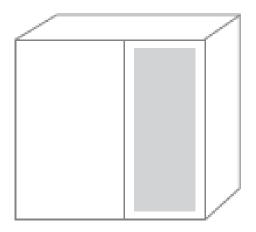
• Optional Associated Items: linkable cords, dimmer switches, and ON/OFF switch available (sold separately)

tre	SCO
	lighting

ltem#	Fits Face Frame Wall Cabinet	Light Length	Watts	Light Fixture Size	Color Temp.	Light Color	Finish
RSL-WSC24-XSQRSCN1	24"W	10"L	2.50	10"L x 11/16"W x 1/2"H	3500K	Neutral	Satin Nickel



24"W Face Frame Wall Square Corner Cabinet





- Cabinet Sized LED Linear Lights for 24"W 30"W Face Frame Wall Blind Corner Cabinets
- Package is labeled with the cabinet size the fixture is designed to fit
- Maximum Continuous Run: 16 Feet (192")
- Dimmable by using low voltage dimmer switches and LED Wall Dimmer Switches
- Bulb Life: 50 ,000 Hrs
- 12 Volt, Beam Spread: 120°
- Lumens Per Foot: 150
- Made of Aluminum (aluminum acts as a heat sink to extend the life of the LEDs)
- Surface Mounted
- Kit Includes:
 - (1) Aluminum LED Linear Light w/3"Input & 3"Output Cords (Attached)
 - (2) 72" Extension Cords
 - (2) Mounting Clips
 - (2) Magnets
 - (1) Milk Diffuser
- Required Component: Power Supply
- Optional Associated Items: linkable cords, dimmer switches, and ON/OFF switch available (sold separately)

Item#	Fits Face Frame Wall Cabinet	Light Length	Watts	Light Fixture Size	Color Temp.	Light Color	Finish
RSL-WBC24-XSQRSCN1	24"W	22"L	5.50	22"L x 11/16"W x 1/2"H	3500K	Neutral	Satin Nickel
RSL-WBC27-XSQRSCN1	27"W	25"L	6.25	25"L x 11/16"W x 1/2"H	3500K	Neutral	Satin Nickel
RSL-WBC30-XSQRSCN1	30"W	28"L	7.00	30"L x 11/16"W x 1/2"H	3500K	Neutral	Satin Nickel





Power Pockit[®] 3W






tresco

lighting







Micro Dimmer

- Single zone wireless dimmer
- Sleek Black or Nickel finish
- Easy to replace, long life lithium battery
- 65 ft. range of control from dimmer to receiver
- Mounting case can be mounted with screws or to a metallic surface
- A single dimmer can be programmed to up to 10 different receivers; a single receiver can be programmed to up to 8 different dimmers
- Required Component: Universal Receiver, must purchase to operate Micro Dimmers

	ltem #	Description	
А	RSL-WLD-1RND-BL-1	0-100% Dim and On/Off Switch, Includes Lithium Battery (Type CR2025), Black Finish	
В	RSL-WLD-1RND-NI-1	0-100% Dim and On/Off Switch, Includes Lithium Battery (Type CR2025), Nickel Finish	
Re	Required Component: Must purchase the Universal Receiver in order to operate the Micro Dimmer		
С	RSL-WLD-1REC-1	60 Watts, 12VDC, Universal Receiver (Must purchase to operate Micro Dimmer)	



FREEDIM



Deco Wall Dimmer

- Single & Two zone wireless dimmers
- Sleek Black, White or Light Almond finish
- Easy to replace, long life lithium battery
- 65 ft. range of control from dimmer to receiver
- Can be mounted to standard wall electrical boxes or directly to drywall
- A single dimmer can be programmed to up to 10 different receivers; a single receiver can be programmed to up to 8 different dimmers
- Required Component: Universal Receiver, must purchase to operate Deco Wall Dimmers



	ltem#	Finish				
Sir	Single Zone - 0-100% Dim and On/Off Switch, Includes Lithium Battery (Type CR1620)					
	RSL-WLD-1WAL-WH-1	White Finish				
A	RSL-WLD-1WAL-BL-1	Black Finish				
	RSL-WLD-1WAL-LA-1	Light Almond Finish				
Тм	vo Zone - 0-100% Dim and On/Off Switch	, Includes Lithium Battery (Type CR1620)				
В	RSL-WLD-2WAL-WH-1	White Finish				
В	RSL-WLD-2WAL-LA-1	Light Almond Finish				
Re	Required Component: Must purchase the Universal Receiver in order to operate the Deco Wall Dimmer					
С	RSL-WLD-1REC-1	60 Watts, 12VDC, Universal Receiver (Must purchase to operate Deco Wall Dimmer)				



FREE



Multi-Zone Remotes

- Independent control of three or six lighting zones (respectively) from single remote
- Program additional Receivers to separate the lighting in a room into multiple Zones that you can control independently
- Set brightness levels of all of the Zones to a desired level then save as a "Scene"
- Integrated magnet allows for mounting to refrigerator or other metallic surfaces
- Includes: magnetic mounting tray that can be screw mounted
- 65 ft. range of control from remote to Receiver
- Required Component: Universal Receiver, must purchase to operate Multi-Zone Remotes

(A) 3-Zone Remote



(B) 6-Zone Remote





	ltem #	Description			
А	RSL-WLD-3RMT-BL-1	3-Zone Remote Dimmer, 0-100% Dim and On/Off Switch, Includes Magnetic Mounting Tray and Lithium Battery (Type CR2032)			
В	RSL-WLD-6RMT-BL-1	6-Zone Remote Dimmer, 0-100% Dim and On/Off Switch, Includes Magnetic Mounting Tray, batteries not ncluded (Uses 3 AAA Batteries)			
Ree	Required Component: Must purchase the Universal Receiver in order to operate the Multi-Zone Remotes				
С	RSL-WLD-1REC-1	60 Watts, 12VDC, Universal Receiver (Must purchase to operate Multi-Zone Remotes)			



븢 WüRTH



Proximity Sensor

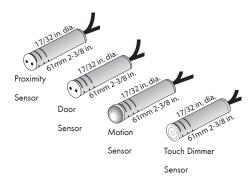
Swipe hand across to turn on/off

- Max wattage: 60W
- Sensor range: 2" (50 mm)
- Cable input: 79"(2 m)
- Cable output: 6" (152 mm)
- Finish: Nickel/Black

Motion Sensor

Turns on when human motion is detected

- Max wattage: 60W
- Sensor range: 0-5' (1500 mm)
- Viewing degree: 100°
- Time on: 30 secs if no motion
- Cable input: 79"(2 m)
- Cable output: 6" (152 mm)
- Finish: Nickel/Black





Door Sensor

Door open: Light on; Door closed: Light off

- Max wattage: 60W
- Sensor range: 2" (50 mm)
- Cable input: 79"(2 m)
- Cable output: 6" (152 mm)
- Finish: Nickel/Black



Touch Dimmer Sensor

Touch on/off and 1-100% dimming control

- Max wattage: 60W
- Cable input: 79"(2 m)
- Cable output: 6" (152 mm)
- Finish: Nickel/Black
 - * Hold finger down for dimming



12VDC Oval Controllers, 60W Recess/Surface Mount

Item #	Description
RSLLED-OVLPS-NI1	Proximity Sensor
RSLLED-OVLDS-NI1	Door Sensor
RSLLED-OVLMS-NI1	Motion Sensor
RSLLED-OVLTD-NI 1	Touch Dimmer Sensor

븢 WüRTH

12VDC Remote Control Dimmers

Remote Control LED Dimmers feature radio-frequency, remote-control dimming to adjust lights from anywhere in the room up to 30' (9 m). The remote control provides on/off power and dims lights from 100%-1%.

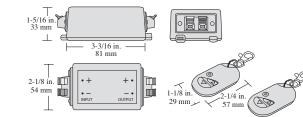
Universal Remote Dimmer

- Controls up to 5A/60W of LED lighting
- Features a built-in memory that recalls the last setting when turned on
- Comes with two remote controls (one extra, as a backup)
- No line of sight required
- Can control multiple dimmers in same room with single remote control for universal dimming

Dedicated Remote Dimmer

- Controls up to 5A/60W of LED lighting
- Features a built-in memory that recalls the last setting when turned on
- No line of sight required
- Comes with two remote controls (one exra, as a backup) that are synchronized to control the same dimmer
- Can use multiple independently controlled dimmer in the same room





*Recommended not to exceed 3 per room

Placement of multiple dimmers in a room may be critical for proper function depending on set-up and obstacles.



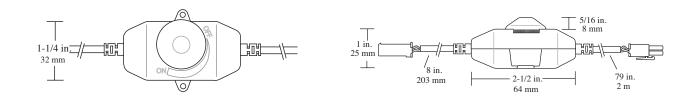
Item #	Description
RSLLEDDIMRM12V8A1	LED Dedicated Dimmer
RSLLEDDIMRM12V8AU1	LED Universal Dimmer

Both models of the Remote Control LED Dimmer provide on/off power and dim lights from 100%-1%. The dedicated Remote Control independently controls one specific dimmer in a room. The Universal Remote Control (U) controls multiple dimmers in a room.

12VDC Manual In-Line Rotary Dimmer

- 4A/48W capacity
- 100-0% dimming and on/off power
- 79" (2 m) input lead snaps into power supply mounting block with male AMP[®] connector
- 8" (203 mm) output connects to run of light with female AMP® connector

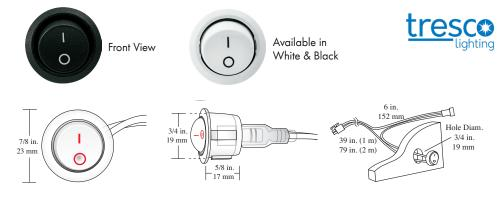
ltem #	Description
RSLLEDDIMCONBL1	LED Black Inline Rotary Dimmer, 12VDC 48W





Round Switch - 12V





ltem #	Description	
RSLRDSW-2M-BL-1	Black Rocker Switch w/ 79" (2 m) Lead, 12VAC/DC	
RSLRDSW-2M-WH-1	White Rocker Switch w/ 79" (2 m) Lead, 12VAC/DC	

3/4" (19mm) hole required.

Starter/Extension Cord

- Low-voltage wire
- Used to extend the starter leads for any Tresco 12VDC lights
- Eight lengths to choose from

ltem #	Description	
RSLLEDLINKD-8-1	3" (8 cm) 12VDC Starter/Link/Extension Cord	
RSLLEDLINKD-15-1	6" (15 cm) 12VDC Starter/Link/Extension Cord	
RSLLEDLINKD-25-1	10" (25 cm) 12VDC Starter/Link/Extension Cord	
RSLLEDLINKD-60-1	24" (60 cm) 12VDC Starter/Link/Extension Cord	
RSLLEDLINKD-120-1	48" (120cm) 12VDC Starter/Link/Extension Cord	
RSLLEDLINKD-180-1	72" (180cm) 12VDC Starter/Link/Extension Cord	
RSLLEDLINKD-245-1	96" (245 cm) 12VDC Starter/Link/Extension Cord	





tres



Dual USB Charging Station

- USB charging station ties into Tresc
- Max. load capacity = 1 port x 2.1Amp or 2 ports x 1.05 Amp
- 79" start cord is attached
- Two interchangeable face plates included (Black & Nickel)
- Draws 10W at max capacity while charging
- Has auto shut-off
- Size: 28mm (1-7/64") Diameter Body x 32mm (1-1/4") Height
- Face Plate Size: 37mm (1-29/64")

ltem #	Description
RSL-HUSB2-BLNI-1	USB Charging Station w/2 Ports, Recess Mounted, 79" Wire, Black or Nickel Finish



Hole size: 1/2" (13 mm) required



Class 2, 16 Gauge Wire & Barrel Connectors

- Rated for low-voltage in-wall use
- 16 Gauge Wire & Barrel Connectors are designed to be used together



tresc

ighting

🖶 WüRTH

ltem#	Description
RSL-16CL2-WH50-1	50' Roll, 16 AWG 12V Class 2 Wire, White Finish
RSLLED-WCON-WH-1	12V DIY Barrel Connectors, White Finish, (10 Per Bag)



VHB Tape

- Automotive grade VHB
- Used to mount all light fixtures
- Used as a base layer for mounting Tape LED products

ltem#	Description
RSL-VHBTPE-1134-1	7/16"W x 111-1/2"L VHB Adhesive Tape Roll

Plastic Channels for Wire Management



tresco

- Fits all of Tresco's wires
 - Easy cut-to-size in field
 - Durable adhesive mounting
 - Size: 9/32"W x 15/32"D x 60"L

ltem#	Description
RSLWM5-BL1	60"L Plastic Channel for Wire Management, Black Finish
RSLWM5-BR1	60"L Plastic Channel for Wire Management, Brown Finish
RSLWM5-WH1	60"L Plastic Channel for Wire Management, White Finish
RSLWCLP-WH1	Wire Management Adhesive Clips, White Finish (10 Per Bag)



Extraction Tool & AMP Connectors

• Extraction Tool safely removes AMP Connectors

ltem#	Description
RSL-PINEXT-1	Extraction Tool, Removes AMP Conncetors
RSLMALE-AMP10-1	AMP Connectors (10 Per Bag)



	1	
S 'S)		-
		}


Power Supplies



Plug-In Power Supplies

12V DC power supplyis equipped with mounting block that allows for easy snap-in connections and includes a standard 110/120V cord and plug.

Worldwide use 100V-240V



One mounting block included. Add mounting blocks to utilize the full capacity of the power supply.

Features:

- Short circuit protection*
- 12V DC output, constant voltage
- Overcurrent protection
- Overload protection*
- RFI protection
- 50,000 hour life supply
- Dimmable on trailing edge (12V side)
- Class 2 or LPS

* Automatic reset (no fuses)

All parts included with purchase of power supply.



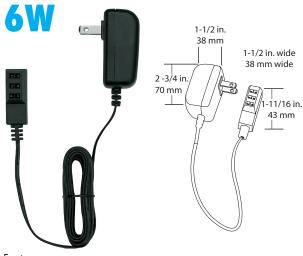
ltem #	Description	
RSLDC-ELT18-CON-1	18W Power Supply w/6 AMP Ports Mounting Block	
RSLDC-EQ30-1	30W Equiline Power Supply w/6 AMP Ports Mounting Block	
RSLDC-EQ60-1	60W Equiline Power Supply w/6 AMP Ports Mounting Block	



ltem #	Description
RSLDC-ELT12-CON-1	12W Power Supply w/6 AMP Ports Mounting Block



Plug-In Power Supplies





Features:

- Short circuit protection*
- 12VDC output, constant voltage
- Overload protection*
- Dimmable on trailing edge (12V side)
- Class 2 or LPS
- *Automatic reset (no fuses)

Item #	Description
RSLDC-ELT6WP-CON1	6W Wall Mount Power Supply with 3 AMP Ports Mounting Block
rsldc-elt15WP-con1	15W Wall Mount Power Supply with 6 AMP Ports Mounting Block



Additional Terminal Block

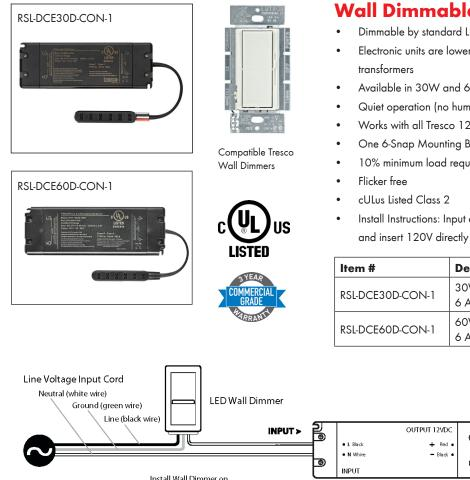
- Add extra terminal blocks to a Tresco power supply to utilize the full capacity of the power supply
- Designed to work with all of Tresco's power supplies
- Terminal Block Size: 3/4"W x 1-1/16"H x 3-5/16"L
- (6) AMP Ports
- Cord is 6"L

ltem#	Description	Finish
RSLTRANS-MNT-BL-1	Additional Terminal Block with 6 AMP Ports, Cord is 6"L	Black

tres

Power Supplies

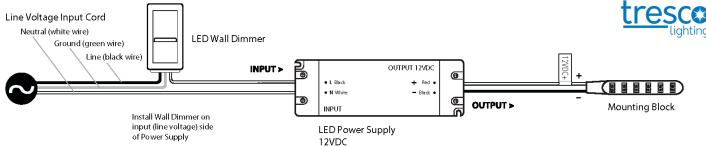




Wall Dimmable LED Power Supply

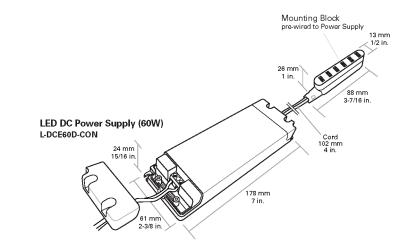
- Dimmable by standard LED wall dimmers
- Electronic units are lower profile and generate less heat than magnetic
- Available in 30W and 60W models
- Quiet operation (no humming)
- Works with all Tresco 12VDC dimmable LED fixtures
- One 6-Snap Mounting Block included
- 10% minimum load requirement
- Install Instructions: Input cord is NOT included, remove cover on input side and insert 120V directly into the unit (see below drawing)

ltem #	Description
RSL-DCE30D-CON-1	30W Wall Dimmable Hardwire Power Supply with 6 AMP Ports
RSL-DCE60D-CON-1	60W Wall Dimmable Hardwire Power Supply with 6 AMP Ports



Safety Instructions:

- The hardwired installation of the Power Supply should only be performed by a qualified electrician.
- Only install the Wall Dimmer on the input (line voltage) side of the Power Supply.
- Do not add a plug-in to input wires and attempt to dim a receptacle.
- Do not attempt to ground this unit. It is double-insulated.
- Not intended to be used in wet locations or outdoor areas.
- Not intended for recessed installation in ceilings or soffits.
- If any modification is made to the Power Supply, it will invalidate the warranty and may render the product unsafe.



Power Supplies




120V LED Wall Dimmers

Lutron Diva[®] C • L™ Dimmer

- Large paddle switch with a captive linear-slide dimmer for a standard designer wallplate opening
- Preset dimmer
- Offers more reliable dimming performance over standard dimmers
- HED[™] technology with advanced dimming circuitry designed for compatibility with most high-efficiency light bulbs
- Low-end adjustment dial
- 150W Capacity

Lutron Skylark Contour C • L™ Dimmer

- On/off rocker switch with a captive linear-slide dimmer for a standard designer wallplate opening
- Switch returns light to preset light level
- Offers more reliable dimming performance over standard dimmers
- HED[™] technology with advanced dimming circuitry designed for compatibility with most high-efficiency light bulbs
- Low-end adjustment dial
- 150W Capacity



Lutron Diva[®] C • L[™]

Dimmer

Lutron Skylark Contour C・L™ Dimmer



Compatible with Tresco 12VDC Hardwire Power Supplies.



ltem #	Description
RSLDVCL-153PH-WH1	Lutron Diva® C • L™ Dimmer w/out plate
RSL-CTCL-153P-WH-1	Lutron Skylark Contour C • L™ Dimmer w/out plate



Leviton Decora Slide Dimmer

- INNOVATIVE Designed to dim LED bulbs
- CONVENIENT Separate ON/OFF rocker switch allows you to set and keep preferred dimming level
- ADVANCED Adjustment switch to modify the minimum light level in order to maximize the dimming range if flickering occurs at lower dimming levels
- 300W Capacity

Item #	Description
RSLDSLO6-1LZ1	Leviton Decora Slide Dimmer w/out plate

Compatible with Tresco 12VDC Hardwire Power Supplies.



TRESCO LIGHTING CABINET SIZED LED LIGHT KITS

Würth Baer Supply 909 Forest Edge Drive Vernon Hills, IL 60061 T: 800-289-2237 F: 888-558-2237 www.wurthbaersupply.com

Other locations:

West Haven, CT Elk Grove Village, IL Indianapolis, IN Versailles, KY Livonia, MI Eagan, MN Fenton, MO Kansas City, MO Londonderry, NH Edison, NJ Pennsauken, NJ Syracuse, NY Guilderland Center, NY Brooklyn Heights, OH Columbus, OH Middletown, OH Bethlehem, PA Harrisburg, PA Rumford, RI Pewaukee, WI

TRESCO FREE LIGHTING LAYOUT ASSISTANCE!

Because application of LED lighting 63 INSIDE WALL is new to many design professionals, Tresco is now offering Lighting Layout FlexTape Assistance to help specify Tresco prod-ucts for both residential and 62 Power Supply commercial lighting design projects. trescolighting.com/layout Wall Dimmers t C3r Starter Cords Link Connector SimpLED INSIDE CABINE S Small





SimpLED Connector